

# Part No. **NDB4816**

## ■Features

• Peak Wavelength: 445nm

• Can Type:  $\phi$  5.6 Floating Mounted with Photo Diode and Zener Diode

#### **Standard Operating Conditions**

Optical Output Power: 500mW (CW Operation)
Tc=25°C, APC (Automatic Power Control) Operation

■ Absolute Maximum Ratings

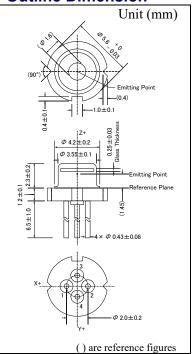
Item	Symbol	Absolute Maximum Ratings	Unit
Optical Output Power (Tc=25°C)	Po	600	mW
Allowable Reverse Current	Ir (LD)	85	mA
PD Reverse Voltage	Vr (PD)	5	V
Storage Temperature	Tstg	-40 ~ 85	°C
Operating Case Temperature	Тс	20 ~ 30	°C

# ■Initial Electrical/Optical Characteristics

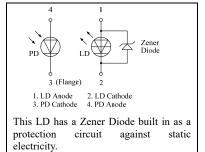
(Tc=25°C)

Ite	em	Condition	Symbol	Min	Тур.	Max	Unit		
Optical Output Power		CW	Po	-	-	500	mW		
Peak Wavelength		Po=500mW	λр	435	445	450	nm		
Threshole	d Current	CW	Ith	-	33	75	mA		
Operating	g Current	Po=500mW	Iop	-	330	570	mA		
Slope Ef	fficiency	CW	η	0.8	1.7	-	W/A		
Operating Voltage		Po=500mW	Vop	4.0	5.2	7.0	V		
Beam Divergence*	Parallel	Po=500mW	θ//	5.0	8.5	13.5	0		
	Perpendicular		$\theta \bot$	18.0	24.5	28.0	0		
Beam Pointing Accuracy	Parallel	Po=500mW	Δθ//	-2.5	-	2.5	0		
	Perpendicular		Δθ⊥	-3.0	-	3.0	0		
Monitor Current**		Po=500mW	Im	0.2	0.8	3.0	mA		
+ T 11 1 500/ 0 1 1 1									

# **Outline Dimension**



# **Pin Connection**



All figures in this specification are measured by Nichia's method and may contain measurement deviations.

The above specifications are for reference purpose only and subjected to change without prior notice.

# **NICHIA CORPORATION**

http://www.nichia.co.jp

**♦** HEADQUARTERS

491 Oka, Kaminaka-Cho, Anan-Shi, TOKUSHIMA 774-8601, JAPAN PHONE: +81-884-22-2311 FAX: +81-884-21-0148

◆ CONTACT

TOKYO SALES OFFICE

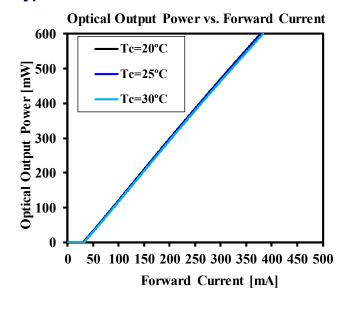
13F Tamachi Center Building 34-7, Shiba 5-Chome, Minato-Ku, TOKYO 108-0014, JAPAN PHONE: +81-3-3456-3746 FAX: +81-3-5440-7516

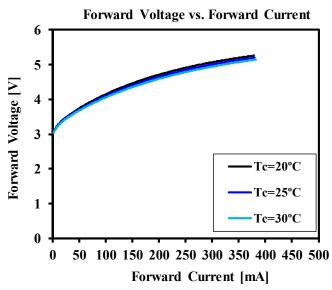
<sup>\*</sup> Full angle at 50% from peak intensity

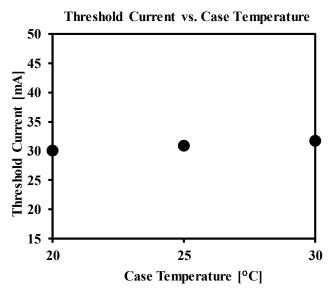
<sup>\*\*</sup> Monitor Current is short time power reference purpose only. Not guaranteed for accuracy.

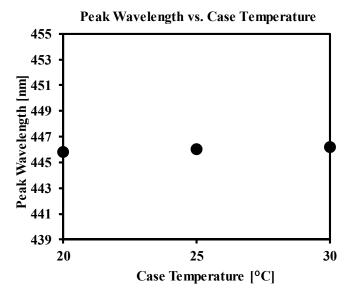


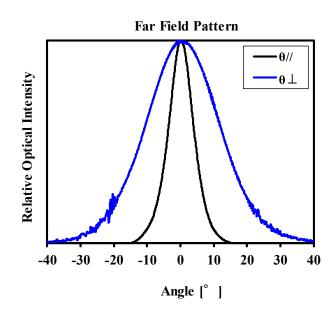
# ■Typical Characteristics

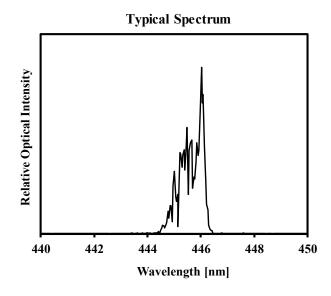














# **■**Cautions

# (1) Safety of Laser light

- Laser Light can damage the human eyes and skin. Do not expose the eye or skin to any laser light directly and/or through optical lens. When handling the LDs, wear appropriate safety glasses to prevent laser light, even any reflections from entering to the eye. Focused laser beam through optical instruments will increase the chance of eye hazard.
- These LDs are classified in Class 4 of IEC60825-1 and 21 CFR Part 1040.10 Safety Standards. It is absolutely necessary to take overall safety measures against User's modules, equipment and systems into which Nichia LDs are incorporated and/or integrated.



## (2) Operating method

- The LD shall change its forward voltage requirement and optical output power according to temperature change. Also, the LD will require more operation current to maintain same output power as it degrades. In order to maintain output power, use of APC (Automatic Power Control) is recommended, which use feedback of the optical output power to adjust the operation current.
- Confirm that the optical output power generated by spike current when switching on and off does not exceed the maximum absolute rating. Also, employ appropriate countermeasures to reduce chattering and/or overshooting in the Circuit.

## (3) Design Consideration

• LDs may fail as either a short circuit or an open circuit. If an LD shorts during operation, the forward voltage of the LD may fluctuate greatly. When designing a circuit, ensure that both short and open circuits are considered and that there will be no issues if a short or open circuit occurs.

## (4) Static Electricity

• Static electricity or electrical surges will reduce and degrade the reliability of the LDs. It is recommended to use a wrist strap or anti-electrostatic glove when handling the Product.

## (5) Absolute Maximum Rating

- Active layer of LDs shall have high current density and generate high electric field during its operation. In order to prevent excessive damage, the LD must be operated strictly below Absolute Max Rating.
- During operation, if the forward current and/or optical output power are increased the lifetime of the LDs will decrease. Ensure that the LDs are operated within the recommended conditions.

#### (6) Others

- Nichia LDs described in this brochure are intended to be used for ordinary electronic equipment (such as office equipment, communications equipment, measurement instruments and household appliances). Consult Nichia's sales staff in advance for information on the applications in which exceptional quality and reliability are required, particularly when the failure or malfunction of the LDs may directly jeopardize life or health (such as for airplanes, aerospace, submersible repeaters, nuclear reactor control systems, automobiles, traffic control equipment, life support systems and safety devices).
- The Purchaser must acknowledge that any LD can statistically fail and must design its equipment in a fail safe design. Prior to use of the LD, please confirm that the LD, as described in Nichia's specifications, meets the life expectancy needs of, and provides the features required by the Circuit and any related modules, equipment and/or systems.
- Due to its short wavelength and high optical output power, optical depositions on optical path may occur depending on surrounding conditions. Appropriate design or countermeasures should be used to avoid optical depositions.
- Nichia prohibits Purchaser from reverse engineering, disassembling, or taking any other steps to derive the structure or design of the LD.
- The appearance and specifications of the product may be modified for improvement without notice. The formal specifications must be exchanged and signed by both parties before large volume purchase begins.
- No unauthorized transmission or reproduction of this document, either in whole or in part, is permitted.